# The Universal B-Series Continuous Quality Power



# The Legend Continues

Makers of the world famous Atomic-4 and pioneers in premium marine diesel propulsion, Universal has struck again with its latest release, the Universal B-Series.


The B-Series is powered by the latest advancements in diesel engine design. Some of the benefits from these advancements include cleaner emissions, reduced noise levels, and increased horsepower at lower RPMs. All B-Series engines are naturally aspirated and deliver high low-end torque. All of which produce some of the most quiet and durable marine engines currently available.

The new M-50B is a suggested replacement for the aging Westerbeke Four-99; Four-107, Four-108, W-40, W-46, and W-50 engines now in service.

Universal holds a large inventory of spare parts for your engine including easy-to-buy spare parts kits and gasket sets tailored to your particular engine.

Parts and service are available worldwide. Universal engines can be serviced by over 600 authorized dealers strategically located in major navigable waterways in the United States and Canada, as well as in over 65 countries worldwide.


It's easy to see why Universal is as popular today as it was 100 years ago. Stop by your local Universal Distributor or Dealer today to learn more about the latest in Universal Marine Power.



#### **Unit Dimensions**

Length 36.0" (914.4 mm) Width 21.8" (553.7 mm) Height 26.8" (680.7 mm) Weight 529 lbs. (240.0 kg)

See other side for more dimension information Photographs may show optional equipment.



### Standard Features

■ Fresh water cooling ■ Gear driven raw water pump ■ Engine pre-wired to plug-in connector ■ E-Z bleed fuel system ■ 12 volt, 51 ampere alternator ■ Cicuit breaker protected electrical system ■ Domestic hot water connection ■ Coolant recovery tank ■ Throttle, stop, and shift control brackets ■ Low oil pressure and high water temperature alarms ■ Short profile marine gear with 1.79:1 reduction ■ Glow plug cold starting aid ■ Engine matched four point,fail safe, adjustable mounts ■ Lube oil drain hose ■ Air intake silencer with air filter ■ Operator's Manual and Parts List ■ EPA certified



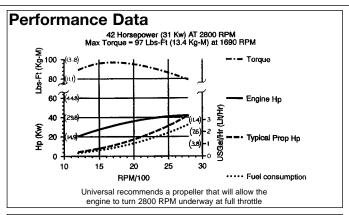
**Optional Admiral Panel** 

## Admiral Panel Dimensions

9.75" (247.7 mm) Length 4.0" (101.6 mm) Depth 6.0" (152.4 mm) Height







Specifications	
Number of cylinders	4 Cylinder vertical in-line
Cycles	4 Cycle
Displacement	113.32 cu. in. (1.857 liters)
Bore and stroke	3.15" x 3.64" (80 mm x 92.4 mm)
Compression ratio	23:1
Maximum angle of installation	Not to exceed 14 deg.
Maximum angle of rotation	Not to exceed 25 deg.
Crankshaft, direction of rotation	Counterclockwise as viewed
	from flywheel end
Propeller shaft, direction of rotation	Right hand-Std. Trans
Dry weight	529 lbs. (240 kg)
Combustion system	Spherical type
Aspiration	Naturally aspirated
Lubrication system	Forced lubrication by gear pump
Coolant capacity	12 qts. (11.4 liters)
Starting aid	12 Volt sheathed type glow plug
Engine stop	Manual
Fuel injection pump	Bosch type
Governor	Centrifugal type
Injectors	Throttle type
Fuel filter	Full flow, spin-on element
Lube oil filter	Full flow, spin-on element
Lubricant capacity	10.5 qts. (9.9 liters)
Fuel transfer pump	Electrical
Fuel supply and return piping	1/8" ID (3.18 mm) minimum
	3/8" ID (9.52mm) maximum
Starting motor	12 volt, solenoid, actuated shift
Battery charging alternator	51 ampere (12 volts)
Cold cranking amps	152 amps at 68°F (20°C)
Electrical system	12 volts DC, negative ground

Construction-Engine Components		
Cylinder head	Cast iron	
Cylinder block	Cast iron	
Crankshaft	Forged crankshaft, five main bearings	
Valves	Overhead, rotating type	
Fuel System	Self bleeding fuel system	
Intake system	Filtered air intake	
	for noise reduction	
Cooling system	Fresh water-cooled with	
	heat exchanger	
Exhaust manifold	Cast iron	

Standard Equipment	
Standard gear ratio	1.9:1
Mounting centers	16.0"
Flexible mounts	Engine matched adjustable fail safe neoprene type
Domestic hot water connection	
Coolant recovery tank	
Battery charging alternator	51 amp, 12 volt
Starting aide	Glow Plugs
Control brackets	Throttle and shift
Prewired Engine	
Gear-driven sea water pump	
Lube oil drain hose	
Oil fill	Тор
Circuit breaker protected electrical system	
Operator's Manual and Parts List	

Optional Equipment		
Captain panel with alarm (tachometer with lights)		
Admiral panel with alarms (tachometer with gauges)		
Dual station senders		
Other gear ratios	Consult local Distributor	
Hydraulic transmissions	Consult local Distributor	
Remote expansion tank		
Muffler and fittings		
"A" and "B" on board spare parts kits		
Alternator, 72 amp single output		
Anti-siphon valve for overboard cooling discharge water		
Technical Manual		
Exhaust connection (45 deg., 90 deg., elbows, risers)		
Propeller shaft couplings (rigid/flexible)—available standard sizes		

